

GMT MONTHLY MEMBERSHIP PROGRESS REPORT

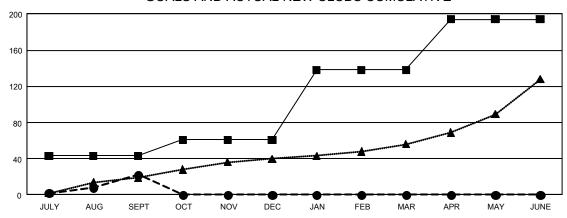
GAT Constitutional Area 3

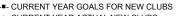
Results as of: 9/30/2023

REPORT DOES NOT INCLUDE CLUBS IN UNDISTRICTED AREAS.

Clubs				Members			
RESULTS FOR 2023-2024				RESULTS FOR 2023-2024			
QUARTER	NEW CLUB GOAL	NEW CLUBS	DROPPED CLUBS	QUARTER	MEMBER GROWTH NET GOAL	MEMBER GROWTH ACTUAL	DROPPED MEMBERS ACTUAL (including transfers)
JULY/AUG/SEPT	43	22	38	JULY/AUG/SEPT	2,384	3,655	3,166
OCT/NOV/DEC	18	0	0	OCT/NOV/DEC	2,454	0	0
JAN/FEB/MAR	77	0	0	JAN/FEB/MAR	2,619	0	0
APR/MAY/JUNE	56	0	0	APR/MAY/JUNE	2,519	0	0

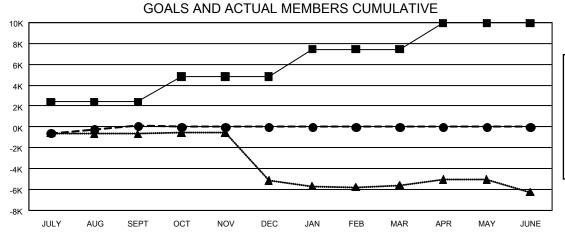
GOALS AND ACTUAL NEW CLUBS CUMULATIVE





•- CURRENT YEAR ACTUAL NEW CLUBS -- LAST YEAR ACTUAL NEW CLUBS





	MEMBER	GROWTH	NET	GOAL
-•-	MEMBER	GROWTH	ACT	JAL

▲- LAST YEAR MEMBERSHIP ACTUAL

DROPPED CLUBS: 38		1,034 CLUBS OF 4,261 ADDED 1 OR	GENDER DISTRIBUTION		
		MORE NEW MEMBERS	MALE	48,129 (47.11%)	
			FEMALE	53,998 (52.85%)	
DROPPED MEMBERS					
DECEASED	204	CLICK HERE FOR CUMULATIVE MEMBERSHIP DATA	TOTAL FAMILY UNIT MEMBERS		
CLUB CANCELLED	197				
OTHER	2,797		FAMILY MEMBERS F	PAYING HALF	
TOTAL	3,198		Does		